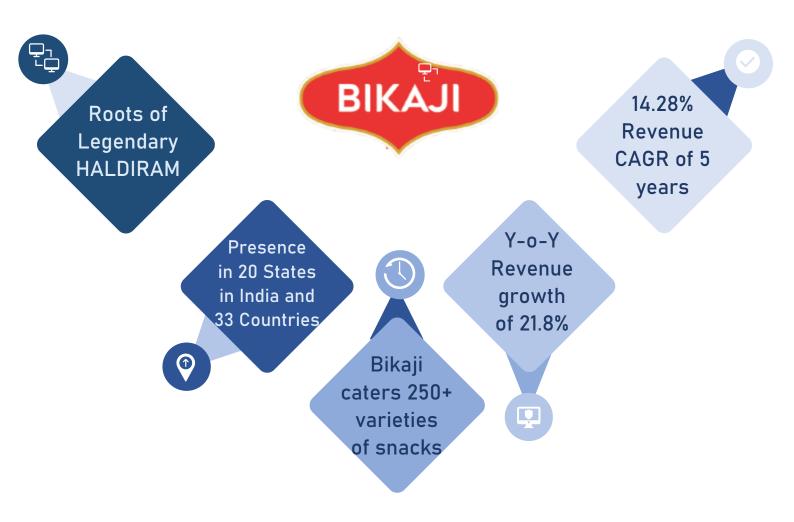


BIKAJI FOODS INTERNATIONAL LTD.

Research Report

OVERVIEW



BOARD OF DIRECTORS



Shivratan Agarwal CHAIRMAN / MANAGING DIRECTOR



Kedar Chand Agarwal



Deepak Agarwal



Sangeeta Devi Jaisanseriya

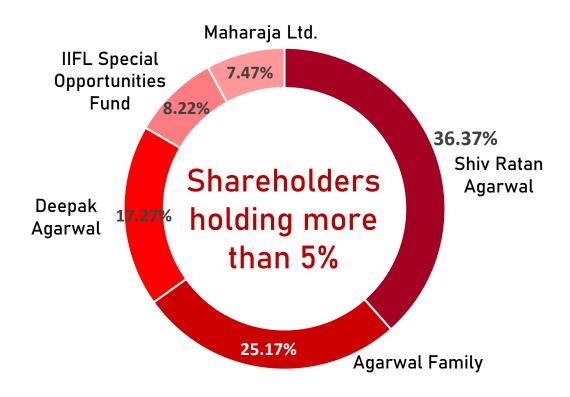


Sachin Kumar Bhartiya



Vikrant Balbir Sibal

SHARE HOLDING PATTERN



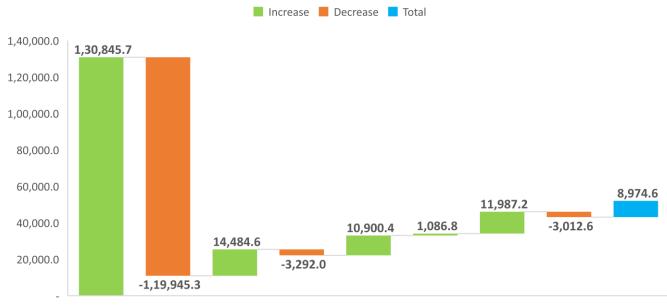
SALES BY CATEGORY



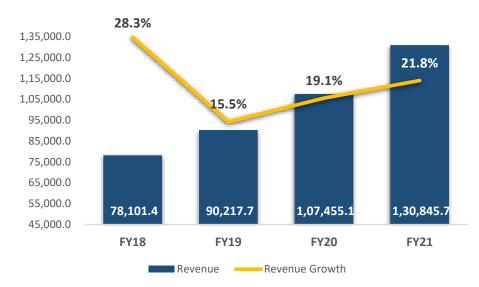
FINANCIAL ANALYSIS

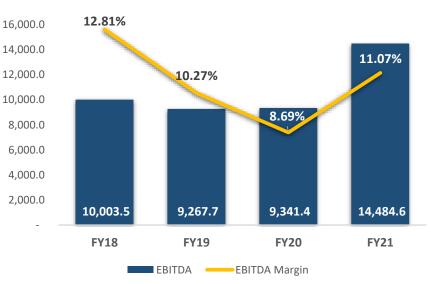
FINANCIAL

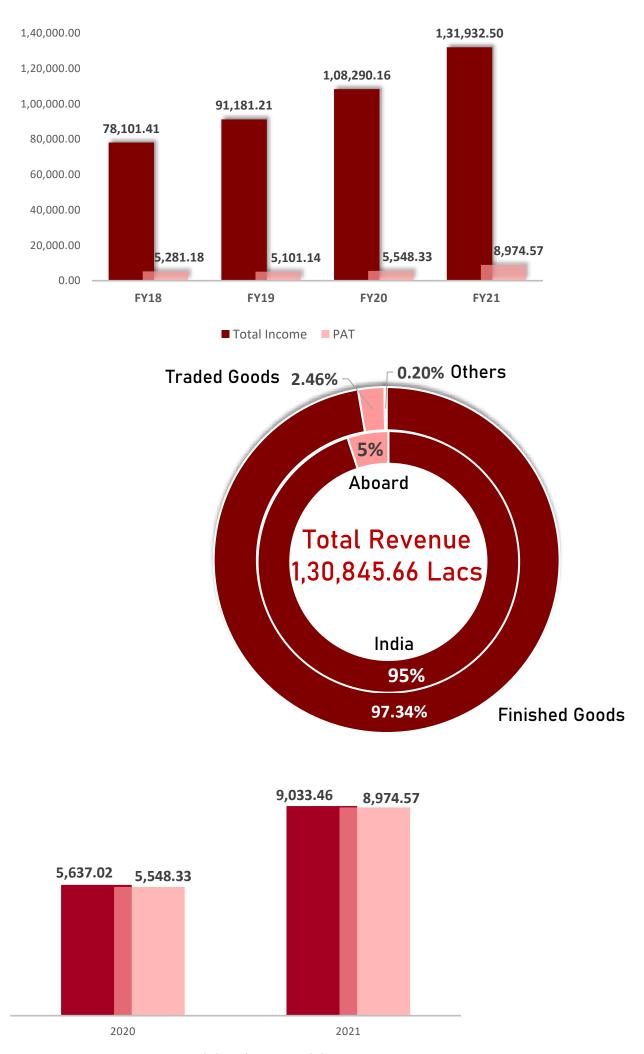
(Figures in Lacs)



ExpensesDepreciationOther incomeTaxRevenueEBIDTAEBITPBTPAT









Subsidiary considered in the Consolidated Report

Subsidiaries	Ownership Proportion
Bikaji Foods International Ltd.	97.12%
Petunt Food Processors Pvt. Ltd.	2.88%

VALUATION

Year to March	FY21
P/E	94.82
EPS	3.69
Y-o-Y growth (%)	21.8
Debt/Equity	0.33
Debt/EBIDTA	1.37
Book Value	60,428.69
Book Value per share	24.85

RATIO

Year to March	FY21
RoAE (%)	232.98
RoACE (%)	19.25
Current Ratio	1.5
Debt/Equity	0.33
Debt/EBIDTA	1.37

CASH FLOW

(Figures in Cr.)

Operating Activities	FY21
Net profit	11,987.21
Add: Depreciation	3,292
Interest Income	(694.64)
Finance Cost	292.22
Others	(18.32)
Gross Cash Flow	14,858.47
Less: WC changes	(372.28)
Operating Cash flow	(14,486.19)
Income tax paid	(1,902.42)
Net Operating Cash Flow	12,583.77

Investing Activities	FY21	- Financing Activities	FY21
Purchase of Property, etc	(7,115.82)	Borrowings	489.99
Purchase of Investments	(4,483)	Repayments	(1,348.68)
Investment in Debentures	(1,707.07)	Others	(817.7)
Others	(70.01)	Net Financing Cash Flow	(1,676.39)
Net Investing Cash Flow	(13,375.9)		• • • •

Cash & Cash Equivalent at the beginning of the year	(3,896.1)
Net Cash & Cash Equivalents	(2,468.52)
Cash & Cash Equivalent at the end of the year	(6,364.62)



+91 83198 69295

 74/II, "C" Cross Road, Opp Gate No 2, MIDC
400 093, Seepz, Andheri East, Mumbai, Maharashtra 400069